

### Volunteer registration 2025: CVITP confirmation

100% Complete



### Confirmation of registration

Thank you for your interest in the Community Volunteer Income Tax Program (CVITP).

You will receive a Confirmation of volunteer registration email shortly. We will review your registration and a CRA coordinator will contact you if necessary.



### Renew or Apply for an EFILE number

If you intend to electronically file returns, don't forget about your EFILE number.

To apply for an EFILE number, click Apply for EFILE (Note: This link will open in a new tab or window) and look under How can I apply? to complete the EFILE Registration Online form.



To renew your EFILE account, click Yearly renewal (Note: This link will open in a new tab or window) and look under Yearly renewal, and click log in to access the EFILE log in page.



As of October 17, 2022, EFILE requires a RepID when you renew or apply for an EFILE number. If you do not have a RepID, you can register for one at Represent a Client (Note: This link will open in a new tab or window).

Screen ID: volreg\_08

Canada Revenue Agency (CRA)

Contact the CRA

About the CRA

Compliance and enforcement



### 2024-2025 CVITP EFILE Renewal

1. To complete your CVITP EFILE renewal, visit www.canada.ca/efile and click "EFILE Sign in".



## To participate in the Community Volunteer Income Tax Program (CVITP)

You must **first** register as a volunteer with the CVITP at <u>canada.ca/taxes-volunteer</u>. If you intend on transmitting returns by EFILE under the CVITP, you must also **apply** for an EFILE number.



### Yearly renewal

To renew your account, <u>sign in</u> with your EFILE number and password, and select "Renew account" on the resulting webpage.

Yearly renewal is mandatory for your continued participation in electronic filing. An invitation to renew your account will be sent each year towards the end of October.

All account renewals must be done online.

The account renewal option is available to all registered users of EFILE, including those participants who filed through a third party transmitter.

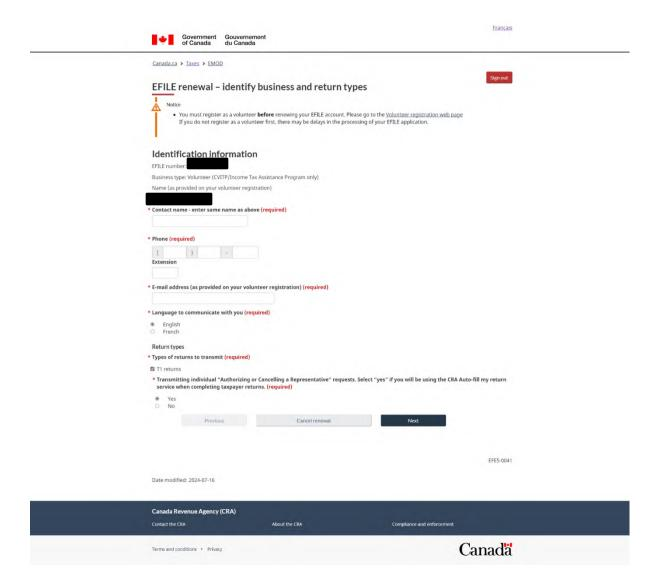
When you renew your account, you will see your current EFILE account information. Since we use this information to contact you throughout the year, please ensure that the following information is current:

- · mailing address;
- EMAIL address;
- · contact person;
- telephone number with the extension; and
- fax number.

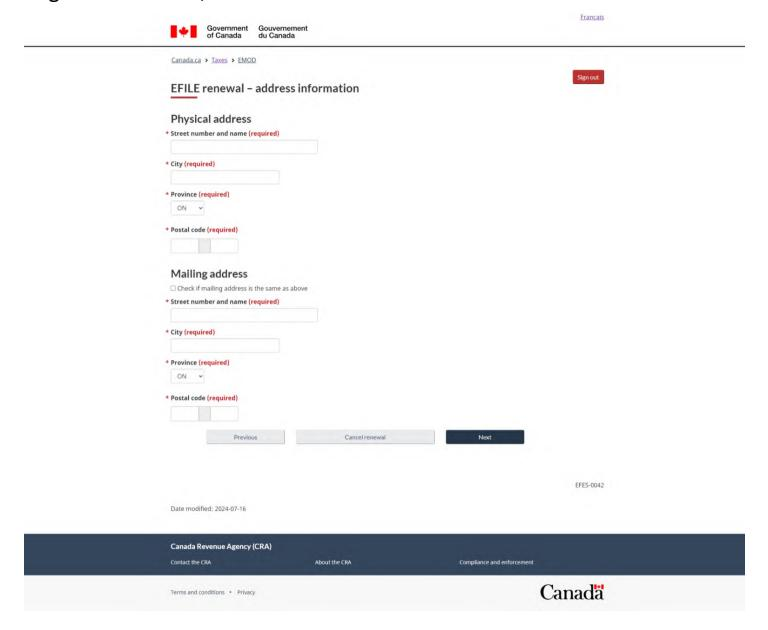
Enter your EFILE number and current password. Then, click "Sign in". When you sign in select renew.



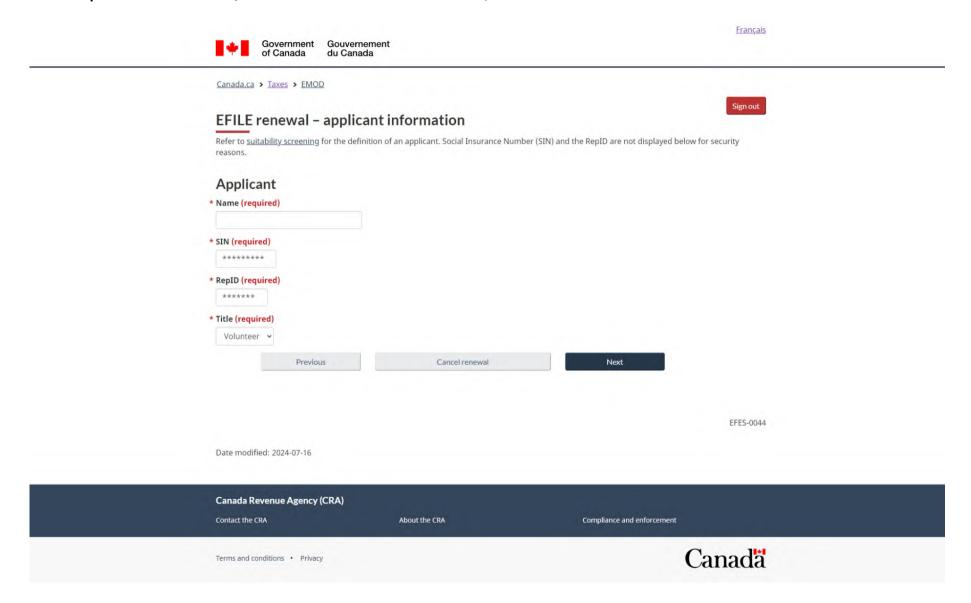
Review your information to ensure it is up to date. For the question, "Transmitting electronic "Authorizing or Cancelling a representative" requests" select "Yes" if you intend to use the Auto-fill my Return (AFR) service. If no, select "No". Then, click "Next"



For "Physical Address", enter your homes address. For "Mailing Address", enter your personal mailing address. Then, click "Next".



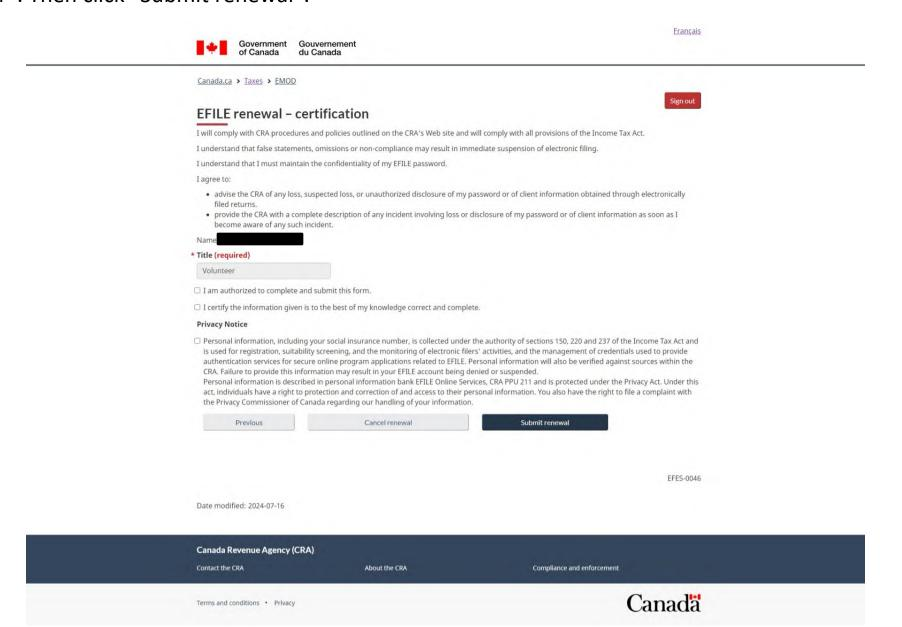
Enter your Name, SIN and RepID. If you do not have a RepID, please refer to the Job-Aid on how to obtain a RepID. For "Title", select "Volunteer". Then, click "Next".



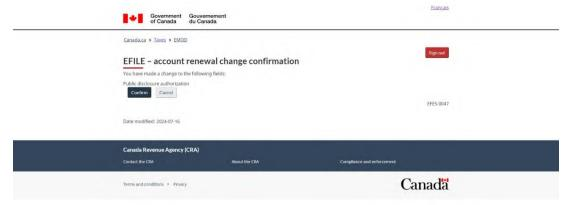
### Review the security measures and check off the box. Then, click "Next."



# Review the information and Privacy Notice and check each box. For "Title", enter "Volunteer". Then click "Submit renewal".



Your CVITP EFILE renewal is complete. The fields on this page will be pre-populated with your own information. Please save the information on this page for future reference. This concludes the CVITP EFILE renewal. For any CVITP-related enquiries, please contact your CRA CVITP Officer. For any EFILE-related enquiries, please contact the EFILE Helpdesk.





Gouvernement

Français